

SEMIPONTTM 5

Bridge Rectifier

SKDT 145

Target Data

Features

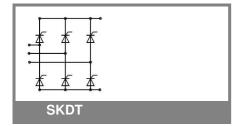
- Compact design
- · Two screws mounting
- Heat transfer and isolation through direct copper board (low R_{th})
- Low resistance in steady-state and high reliability
- · High surge currents
- Glass passivated thyristor chips
- Up to 1600 V reverse voltage
- UL -recognized, file no. E 63 532

Typical Applications*

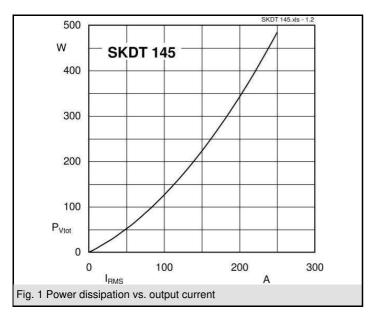
- DC and AC drives
- Controlled field rectifier for DC motors
- Controlled battery charger

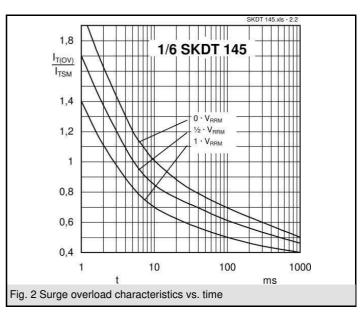
V _{RSM}	V _{RRM} , V _{DRM}	I _D = 140 A (full conduction) (T _s = 80 °C)
1300	1200	SKDT 145/12
1700	1600	SKDT 145/16

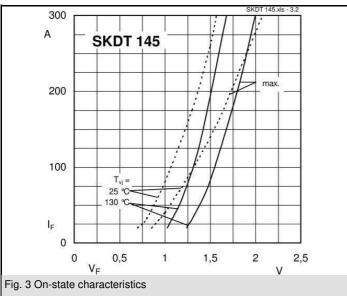
Symbol	Conditions	Values	Units
I_D	T _s = 80 °C	140	Α
I _{TSM}	T _{vi} = 25 °C; 10 ms	1350	Α
	T _{vi} = 125 °C; 10 ms	1250	Α
i²t	T _{vj} = 25 °C; 8,3 10 ms	9000	A²s
	T _{vj} = 125 °C; 8,3 10 ms	7800	A²s
V_{T}	T _{vi} = 25 °C; I _T = 150A	max. 1,6	V
$V_{T(TO)}$	T _{vj} = 125 °C;	max. 0,9	V
r _T	T _{vj} = 125 °C	max. 5	mΩ
I_{DD} ; I_{RD}	T_{vj} = 125 °C; V_{DD} = V_{DRM} ; V_{RD} = V_{RRM}	max. 20	mA
t _{gd}	$T_{vj} = {^{\circ}C}; I_G = A; di_G/dt = A/\mu s$		μs
t_{gr}	$V_D = \cdot V_{DRM}$		μs
(dv/dt) _{cr}	T _{vi} = 125 °C	max. 500	V/µs
(di/dt) _{cr}	T _{vi} = 125 °C; f = 5060 Hz	max. 50	A/µs
t_q	T _{vi} = 125 °C; typ.	150	μs
I _H	$T_{vj} = 25 ^{\circ}\text{C}$; typ. / max.	- / 250	mA
I_L	T_{vj} = 25 °C; R_G = 33 Ω	- / 600	mA
V _{GT}	T _{vi} = 25 °C; d.c.	min. 3	V
I_{GT}	$T_{vj} = 25 ^{\circ}\text{C}; \text{d.c.}$	min. 150	mA
V_{GD}	$T_{vj} = 125 ^{\circ}\text{C}; \text{d.c.}$	max. 0,25	V
I_{GD}	T _{vj} = 125 °C; d.c.	max. 6	mA
			K/W
			K/W
$R_{th(j-s)}$	per thyristor	0,6	K/W
$T_{v_{j}}$		- 40 + 125	°C
T _{stg}		- 40 + 125	°C
T _{solder}	terminals	260	°C
V _{isol}	a. c. 50 Hz; r.m.s.; 1 s / 1 min.	3600 (3000)	V
M _s	to heatsink	2,5	Nm
M _t		,-	Nm
m	approx.	75	g
Case		G 58	

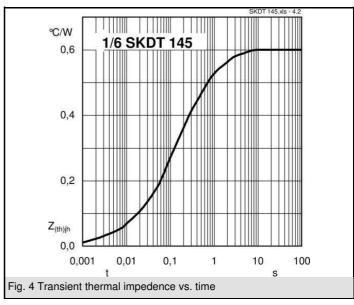


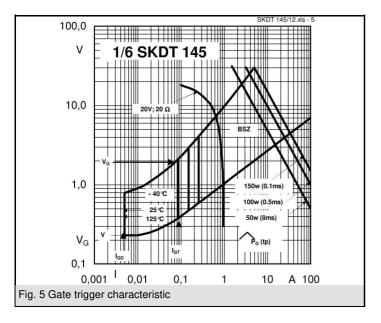
SKDT 145



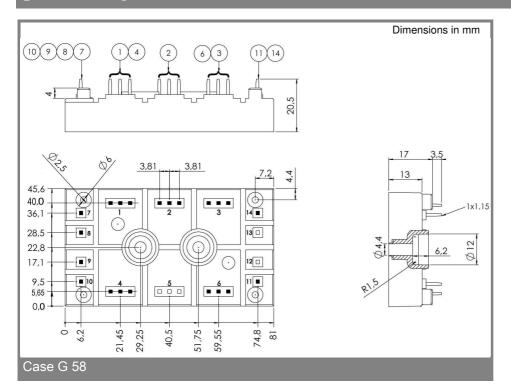


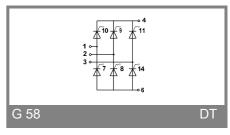






SKDT 145





* The specifications of our components may not be considered as an assurance of component characteristics. Components have to be tested for the respective application. Adjustments may be necessary. The use of SEMIKRON products in life support appliances and systems is subject to prior specification and written approval by SEMIKRON. We therefore strongly recommend prior consultation of our personal.